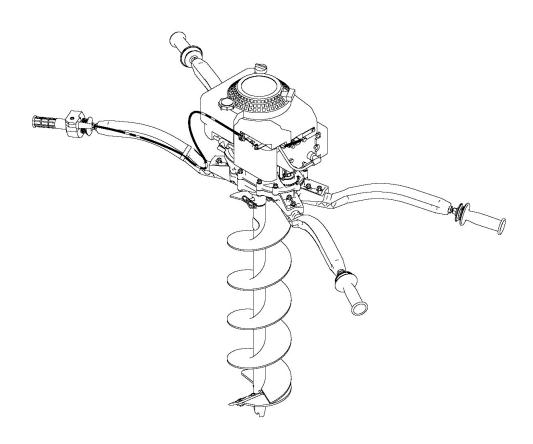
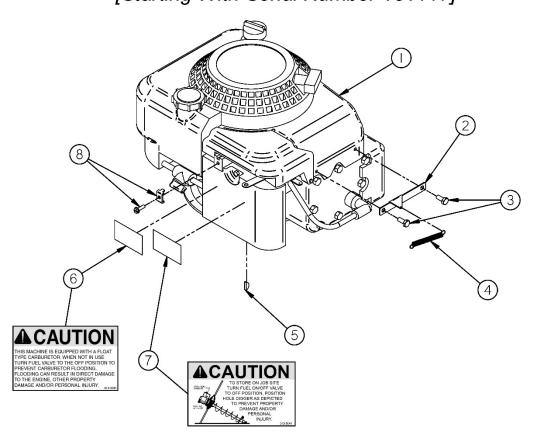


17 <u>Replacement Parts</u> 235 Hole Diggers





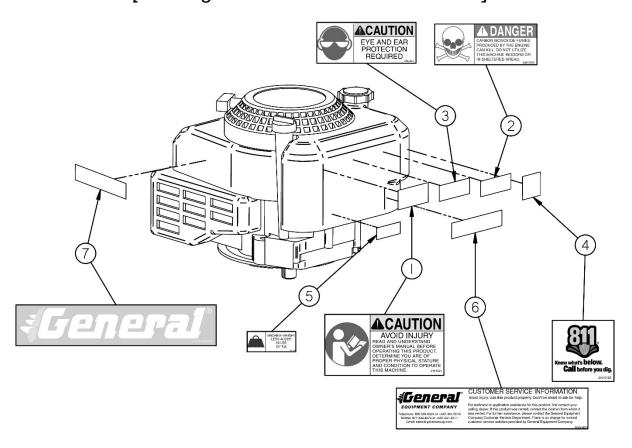
Replacement Parts Diagram Engine - Briggs & Stratton 675E Series 235 Hole Diggers [Starting With Serial Number 151117]



Reference Number	Part Number	Description	Quantity
1	235-0300	Engine, B&S, 190cc, US Spec.	1
1	235-0301	Engine, B&S, 190cc, EU Spec.	1
2	235-0210	Bracket, Spring	1
3	15040500	HHCS, 1/4-20 X 5/8	2
4	235-0180	Spring, Return, Throttle	1
5	505	Key, Woodruff	1
6	310-5031	Decal, Carb Off	1
7	310-5041	Decal, Caution, Storage	1
8	235-0020A	Assembly, Clamp, Cable	1



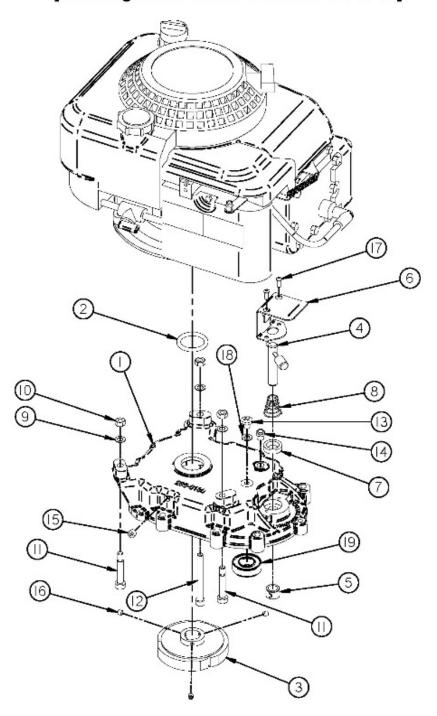
Replacement Parts Diagram Engine, Continued - Briggs & Stratton 675E Series 235 Hole Diggers [Starting With Serial Number 151117]



Reference Number	Part Number	Description	Quantity
1	210-5021	Decal, Caution, Avoid Injury	1
2	240-5090	Decal, Danger, CO	1
3	SP8-5041	Decal, Caution, Eye/Ear	1
4	240-5100	Decal, 811	1
5	235-5000	Decal, Weight	1
6	SG24-5072	Decal, Assistance	1
7	GECD-5010W	Decal, General, 1.00H X 5.25L	1



Replacement Parts Diagram Cover Assembly 235 Hole Digger [Starting With Serial Number 151117]

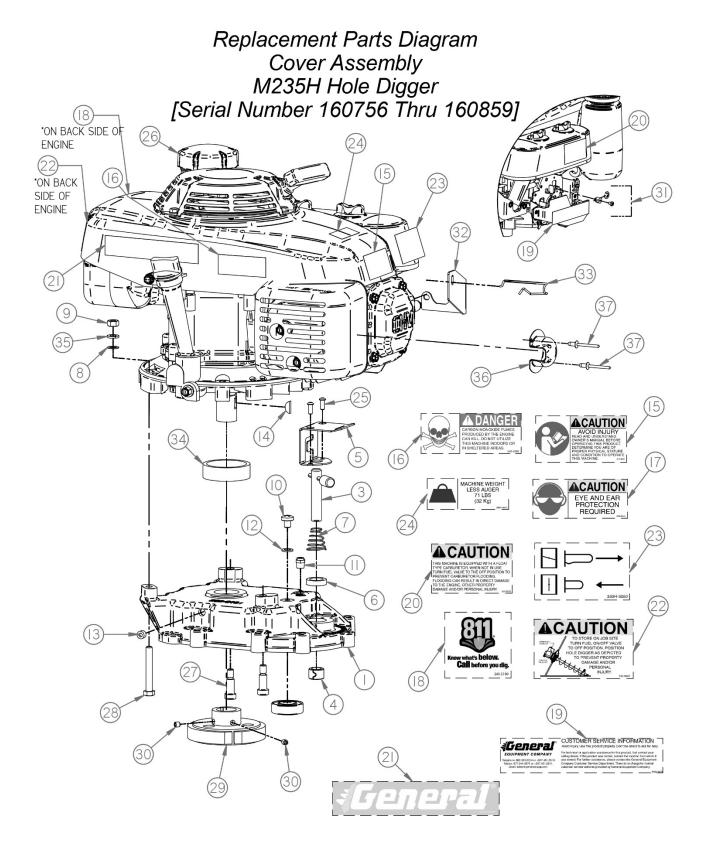




Replacement Parts Diagram Cover Assembly 235 Hole Digger [Starting With Serial Number 151117]

Reference Number	Part Number	Description	Quantity
1	235-0130A	Assembly, Cover, Transmission	1
2	235-0320	Ring, O-Type	1
3	235-0170	Assembly, Rotor/Shoe, Clutch	1
4	235-0220	Assembly, Lock, Transmission	1
5	235-0140	Bushing, Spring-Type	1
6	235-0230	Plate, Pin, Lock	1
7	471442	Seal, Oil	1
8	235-0110	Spring, Pin, Lock	1
9	AN-960-516L	Washer, Flat, Light, 5/16, ZY	3
10	18050000	Nut, Hexagon, 5/16-18 UNC, ZY	3
11	235-0050	Bolt, Shoulder, .344 X 2, ZY	2
12	60052400	SHCS, 5/16-18 UNC X 3, ZY	1
13	37050300	PHMS, 5/16-18 UNC X 3/8, ZY	1
14	5677	Valve, Relief	1
15	74020201	Plug, PTF, 1/8-27, Flush	1
16	31040201	Screw, Set, 1/4-28 X 1/4, PF	3
17	55030400	BHSCS, #10-24 UNC X 1/2, ZY	2
18	330H-0200	Washer, Nylon	1
19	6203-2RS-12	Bearing, Ball	1





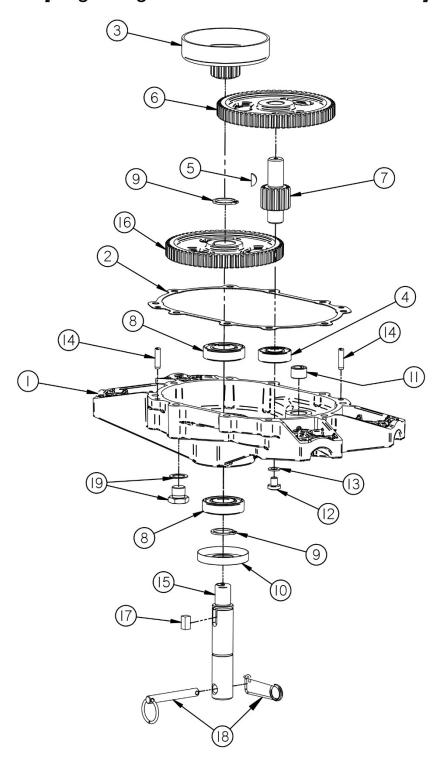


Replacement Parts Diagram Cover Assembly M235H Hole Digger [Serial Number 160756 Thru 160859]

Reference Number	Part Number	Description	Quantity
1	235-0131A	Assembly, Cover, Transmission, (Includes Ref. 2 & 4)	1
2	6203-2RS-12	Bearing, Ball	1
3	235-0220	Assembly, Lock, Transmission	1
4	235-0140	Bushing, Spring-Type	1
5	235-0230	Plate, Pin, Lock	1
6	471442	Seal, Oil	1
7	235-0110	Spring, Pin, Lock	1
8	AN-960-516L	Washer, Flat, 5/16, ZY	1
9	18050000	Nut, Hex, 5/16-18, ZY	1
10	37050300	PHMS, 5/16-18 X 3/8, ZY	1
11	5677	Valve, Relief	1
12	330H-0200	Washer, Nylon	1
13	74020201	Plug, PTF, 1/8-27	1
14	6	Key, Woodruff, 5/32 X 5/8	1
15	210-5021	Decal, Caution, Avoid Injury	1
16	240-5090	Decal, Danger	1
17	SP8-5041	Decal, Caution, Eye/Ear	1
18	240-5100	Decal, 811	1
19	SG24-5072	Decal, Assistance	1
20	310-5031	Decal, Carb Off	1
21	GECD-5010W	Decal, General, 1.00H X 5.25L	1
22	310-5041	Decal, Caution, Storage	1
23	330H-5050	Decal, Choke	1
24	235-5010	Decal, Weight	1
25	55030400	BHSCS, #10-24 X 1/2, ZY	2
26	GXV160UH2N5AH-BLK	Engine, Honda, GXV160	1
27	62060601	Bolt, Shoulder, 3/8 X 3/4	2
28	15051800	HHCS, 5/16-18 X 2-1/4, ZY	1
29	330H-0175	Assembly, Rotor/Shoe, Clutch, (Includes Ref. 30)	1
30	31040201	Screw, Set, 1/4-28 X 1/4, PF	2
31	330-0320	Assembly, Swivel	1
32	17954-ZG9-U80	Bracket, Choke	1
33	16611-ZG9-U80	Rod, Choke	1
34	235-0322	Gasket, Crankshaft	1
35	16050000	Washer, Lock, 5/16, ZY	1
36	330H-0040	Deflector, Exhaust, GXV160	1
37	46030100	Rivet, Pop, 3/16 X 1/8, SS	2



Replacement Parts Diagram Case Assembly M235 Hole Digger [Beginning With Serial Number 151117]



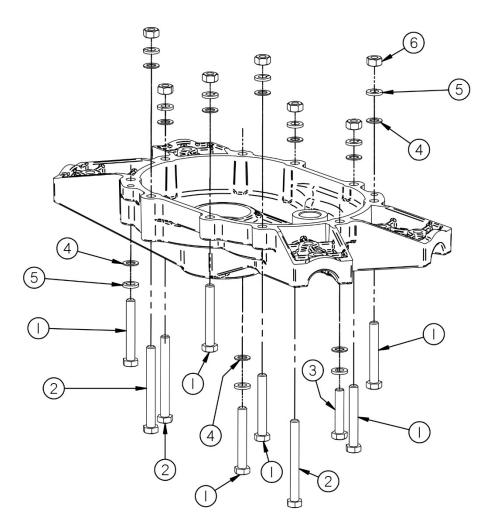


Replacement Parts Diagram Case Assembly M235 Hole Digger [Beginning With Serial Number 151117]

Reference Number	Part Number	Description	Quantity
1	235-0120A	Assembly, Case, Transmission, (Includes Ref. 4, 8 & 11)	1
2	235-0100	Gasket, Transmission	1
3	3516	Drum, Clutch, W/Pinion	1
4	6203-2RS-12	Bearing, Ball	1
5	6	Key, Woodruff, 5/32 X 5/8	1
6	235-0340	Gear, Primary	1
7	235-0310	Gear, Pinion, Secondary	1
8	99R16	Bearing, Ball	2
9	5160-98	Ring, Snap	2
10	471516	Seal, Oil	1
11	235-0140	Bushing, Spring-Type	1
12	37050300	PHMS, 5/16-18 X 3/8, ZY	1
13	330H-0200	Washer, Nylon	1
14	51040800	Pin, Dowel, 1/4 X 1	2
15	235-0330	Shaft, Drive, 1D	1
16	235-0350	Gear, Secondary	1
17	63050500	Key, Square, 5/16 X 5/8, PF	1
18	2121	Pin, Auger, .375D	1
19	50100800A	Plug, Drain, Oil, W/Gasket	1



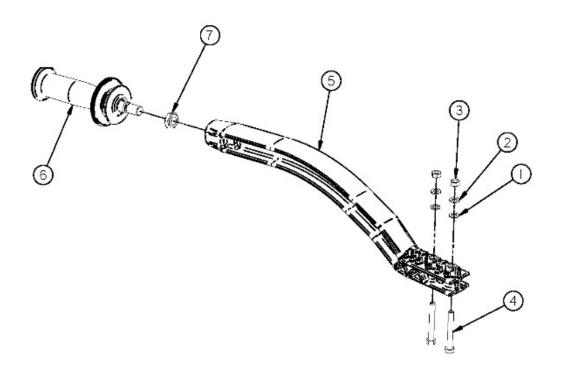
Replacement Parts Diagram Case Assembly, Continued Fastener Requirements M235 Hole Digger [Beginning With Serial Number 151117]



Reference Number	Part Number	Description	Quantity
1	15051800	HHCS, 5/16-18 X 2-1/4, ZY	6
2	15052400	HHCS, 5/16-18 X 3, ZY	3
3	15051300	HHCS, 5/16-18 X 1-5/8, ZY	1 1
4	AN-960-516L	Washer, Flat, 5/16, ZY	10
5	16050000	Washer, Lock, 5/16, ZY	10
6	18050000	Nut, Hex, 5/16-18, ZY	7



Replacement Parts Diagram 235-0092 Operator Handle Three Assemblies Per Machine [Starting With Serial Number 151117]

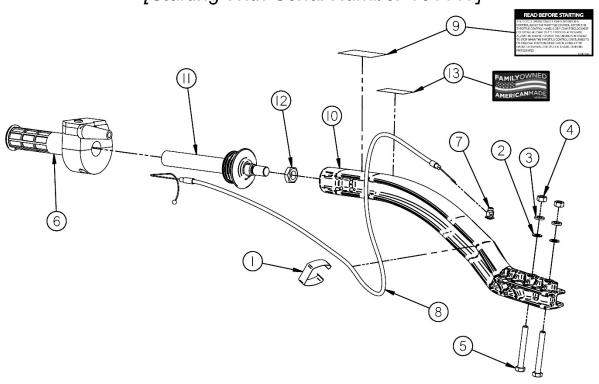


Reference Number	Part Number	Description	Quantity
1	AN-960-516L	Washer, Flat, Light, 5/16, ZY	2
2	16050000	Washer, Lock, 5/16, ZY	2
3	18050000	Nut, Hexagon, 5/16-18 UNC, ZY	2
4	15052000	HHCS, 5/16-18 X 2-1/2, G5, ZY	2
5	235-0092-010	Handle, Operator	1
6	235-0092-020	Grip, Handle	1 1
7	40090001	Nut, Jam, Hex, 9/16-18 UNF, ZY	1

Note: Part Number 235-0092 includes items 5, 6, and 7.



Replacement Parts Diagram 235-0093 Throttle Control Handle One Assembly Per Machine [Starting With Serial Number 151117]

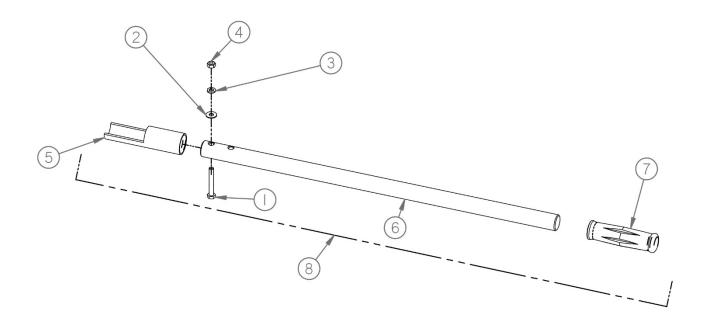


Reference Number	Part Number	Description	Quantity
1	235-0010	Spring, Clip	1
2	AN-960-516L	Washer, Flat, Light, 5/16, ZY	2
3	16050000	Washer, Lock, 5/16, ZY	2
4	18050000	Nut, Hexagon, 5/16-18 UNC, ZY	2
5	15052000	HHCS, 5/16-18 X 2-1/2, G5, ZY	2
6	310-0030	Assembly, Control, Throttle	1
7	330-0320	Assembly, Swivel	1
8	310-0081	Assembly, Cable, Throttle	1
9	330H-5040	Decal, Ignition	1
10	235-0093-010	Handle, Operator, Throttle	1
11	235-0093-020	Handle, Sub, Throttle	1
12	40090001	Nut, Jam, Hex, 9/16-18 UNF, ZY	1
13	GECD-5050	Decal, Family Owned, American	1

Note: Part number 235-0093 includes items 9, 10, 11, 12, and 13.



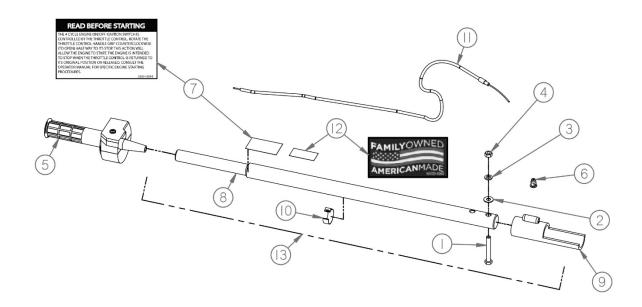
Replacement Parts Diagram Operator Handle Assembly M235 Hole Digger



Reference Number	Part Number	Description	Quantity
1	15051800	HHCS, 5/16-18 X 2-1/4, ZY	2
2	17040000	Washer, Flat, 1/4, ZY	2
3	16050000	Washer, Lock, 5/16, ZY	2
4	18050000	Nut, Hex, 5/16-18, ZY	2
5	310-0013	Brace, Handle, Operator	1
6	310-0093	Handle, Operator	1
7	330-0070	Grip, Handle	1
8	310-0093-A	Assembly, Handle, Operator, (Includes Reference 5, 6 & 7)	



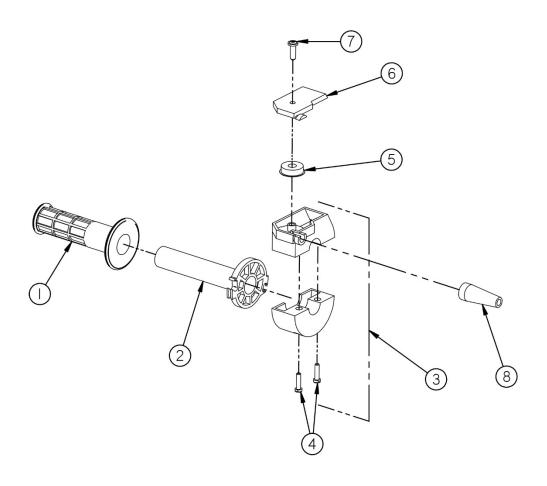
Replacement Parts Diagram Throttle Handle Assembly M235 Hole Digger



Reference Number	Part Number	Description	Quantity
1	15051800	HHCS, 5/16-18 X 2-1/4, ZY	2
2	17040000	Washer, Flat, 1/4, ZY	2
3	16050000	Washer, Lock, 5/16, ZY	2
4	18050000	Nut, Hex, 5/16-18, ZY	2
5	310-0030	Assembly, Control, Throttle	1
6	330-0320	Assembly, Swivel, (Engine Mounted)	1
7	330H-5040	Decal, Ignition	1
8	310-0091	Handle, Throttle	1
9	310-0012	Brace, Handle, Throttle	1
10	CC-1	Clip, Cable, Throttle	1
11	310-0081	Assembly, Cable, Throttle	1
12	GECD-5050	Decal, Family Owned, American	1
13	310-0091-A	Asembly, Handle, Throttle, (Includes Ref. 7, 8, 9 & 12)	



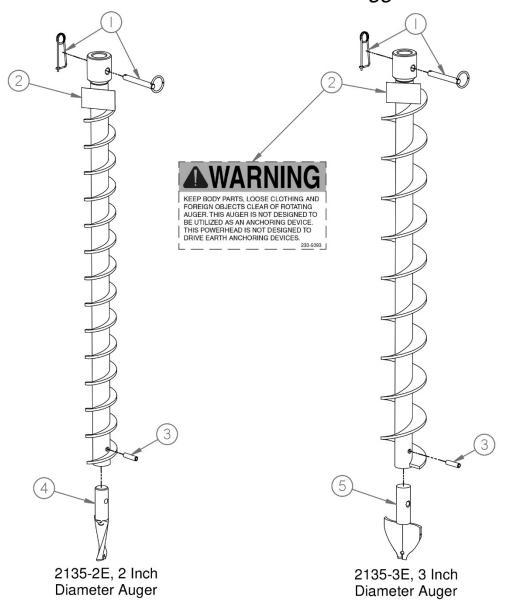
Replacement Parts Diagram PN: 310-0030 Throttle Control Assembly For Use With M235 Hole Digger



Reference Number	Part Number	Description	Quantity
1	310-0020-030	Grip, Throttle	1
2	310-0030-020-A	Tube, Throttle, W/Grip, (Includes Reference 1)	1
3	310-0030-010-A	Assembly, Body, W/Screws, (Includes Reference 4)	1
4	310-0030-040	Screw, Cheesehead, M58 X 20	2
5	310-0030-070	Sheave, Roller	1
6	310-0030-060	Cover, Top	1
7	310-0030-050	Screw, Self-Tapping	1
8	310-0020-080	Boot, Rubber	1



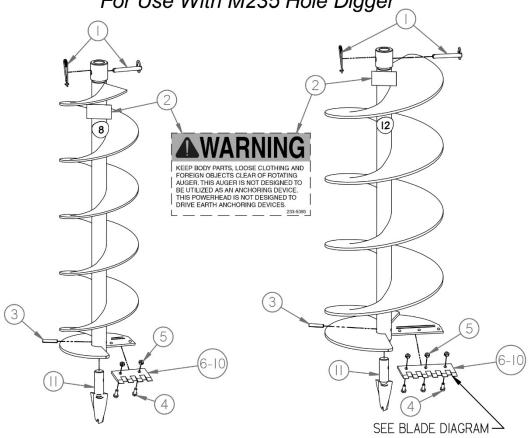
Replacement Parts Diagram 2135 Series Augers (2 Thru 3 Inch Diameter) 1 Inch Round Drive Connection For Use With M235 Hole Digger



Reference Description Quantity Part Number Number Pin, Auger, .375D 2121 1 1 2 233-5093 Decal, Caution, Clear Rotating 1 3 20051000 Pin, Roll, 5/16 X 1-1/4 1 Bit, Screw, Auger P801 4 1 5 P302 Bit, Screw, Auger



Replacement Parts Diagram 2135 Series Augers (4 Thru 12 Inch Diameter) 1 Inch Round Drive Connection For Use With M235 Hole Digger



2135-8E, 8 Inch Diameter Auger

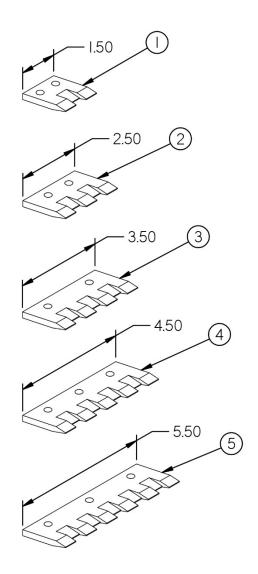
2350-12E, 12 Inch Diameter Auger

Reference Number	Part Number	Description	Quantity
1	2121	Pin, Auger, .375D	1
2	233-5093	Decal, Caution, Clear Rotating	1
3	20051200	Pin, Roll, 5/16 X 1-1/2	1
4	15040600	HHCS, 1/4-20 X 3/4, ZY	2*
5	52040000	Nut, Lock, 2-Way, 1/4-20, ZY	2*
6	E244	Blade, Earth, 4D	1
7	E246	Blade, Earth, 6D	1
8	E248	Blade, Earth, 8D	1
9	E310	Blade, Earth, 10D	1
10	E512	Blade, Earth, 12D	1
11	P801	Bit, Screw, Auger	1

^{*} Denotes a required quantity of 3 for PN: 2350-10E and 2350-12E Augers



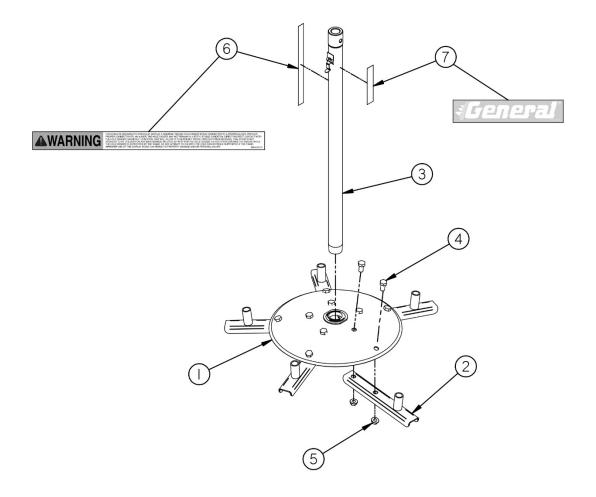
Replacement Blade Diagram For Use With 2135 And 2350 Series Earth Augers



Reference Number	Part Number	Description	Application
1	E244	Blade, Earth, 4D	2135-4E
2	E246	Blade, Earth, 6D	2135-6E
3	E248	Blade, Earth, 8D	2135-8E
4	E310	Blade, Earth, 10D	2350-10E
5	E512	Blade, Earth, 12D	2350-12E



Replacement Parts Diagram PN: 999-350 Display Stand For Use With M235 Hole Digger



Reference Number	Part Number	Description	Quantity
1	999-350-0010	Weldment, Base	1
2	999-350-0020	Leg, Support, Auger	5
3	999-350-0030	Tube, Center	1
4	15080800	HHCS, 1/2-13 X 1, ZY	10
5	86080000	Nut, Hex, Flange, 1/2-13, ZY	10
6	999-4-5010	Decal, Warning, Stand	1
7	GECD-5010W	Decal, General, 1.00H X 5.25L	1